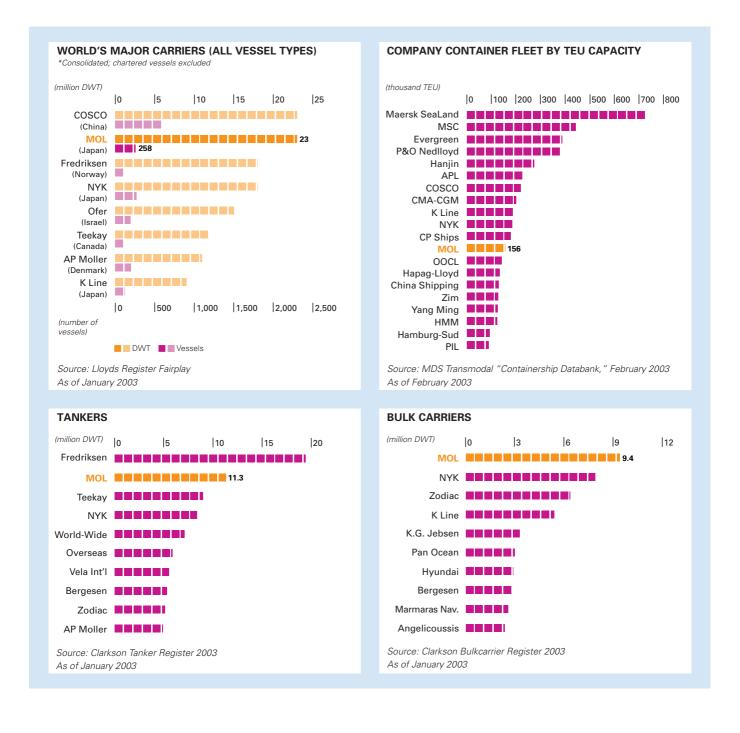
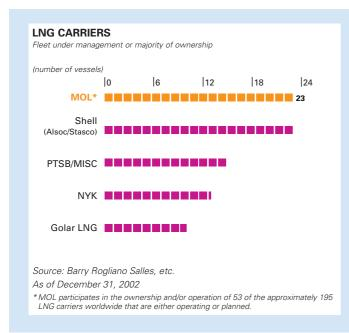
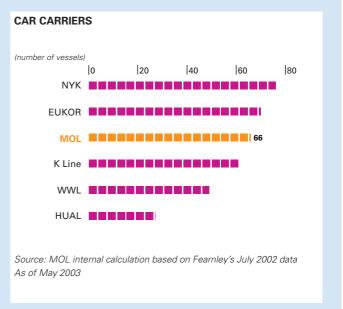
## **MOL** in the Industry

MOL operates a large and balanced ocean-going fleet. In terms of its total fleet size and presence in individual market categories, MOL ranks among the world's largest shipping companies.







## **MOL Fleet Composition (Non-Consolidated)**

Fleet	Containerships	<b>66</b> (2,635,100)	Chemical/ Products Tankers	34 (1,635,474)
	Bulk Carriers	181 (15,882,606)	LNG Carriers	23 (1,560,885)
	Wood Chip Carriers	(1,617,180)	LPG Carriers	<b>7</b> (209,327)
	Car Carriers	(1,184,017)	Others (Heavylifters, Ferries and Others)	16 (233,436)
	Crude Oil Tankers	36 (8,727,038)	Total	<b>482</b> (33,685,063)
Figures in parentheses show deadweight tons (DWT).				As of March 31, 2003

Note: Figures in the six tables do not match data in MOL Fleet Composition due to discrepancies between the calculation methods of external organizations and MOL.